

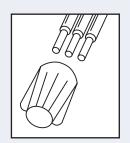
Filled Connectors for Direct Bury Use

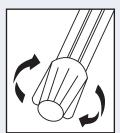


INSTALLATION INSTRUCTIONS

IMPORTANT: Turn off power before installing or removing connector. Product to be used in accordance with local and national codes.

- 1. Strip wires 5/8" (15.9mm).
- 2. Align any frayed strands or conductors.
- Pre-twisting unnecessary. Place stripped wires together with ends of insulation even.
- 4. Twist connector onto wires pushing firmly until hand-tight. Do not over torque.
- Wipe sealant in and around conductors and connector opening while tightening. Do not reuse.





NEC Required for Outdoor Connections

Medium Direct Bury* Waterproof Connectors

Catalog #	Selling Unit
10555	Bag of 10

PRODUCT SPECIFICATIONS & MEASUREMENTS

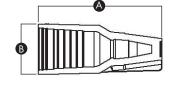
Max. Voltage: 600V max. building wire (1000V max. signs or luminaires)

Connector Size: 2" x 13/16" Wire Type: Copper/Copper Wire Range: Min #14/Max #10 Temperature Rating: 105°C (221°F)

UL Designation: MDB

Measurements (Inches):

A - 2.00 B - 0.81 C - 0.62







UL Listed as a Sealed Wire Connector. For use in dry, damp, wet locations below or above grade when used in an enclosure. *For use in direct bury applications when operating at 30 volts or less.

Selected 600V Wire Combinations For use with solid and/or stranded combinations.

1-3 #10	1 #10 w/1 #12 and 1-2 #14	4 #14 w/1-2 #18
1-4 #12	1 #12 w/1-4 #14	2 #12 w/1-2 #14, #16 or #18
2-5 #14	1 #10 w/1-3 #14	1 #14 w/3-4 #18
2 #10 w/1-2 #14		

Contact factory for a complete list of wire combinations at 800.633.0232.



